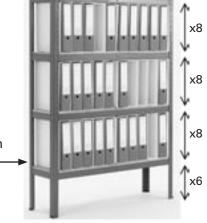
File Box Assembly & Shelf Spacings

Follow the instructions included within the shelving pack, and apply the following shelf spacings. All spaces relate to clear holes. Firmly tap down all beams with a rubber mallet.

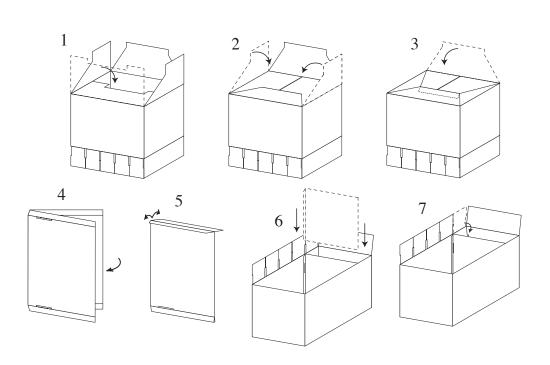
File Storage Codes: FS30 & FS40

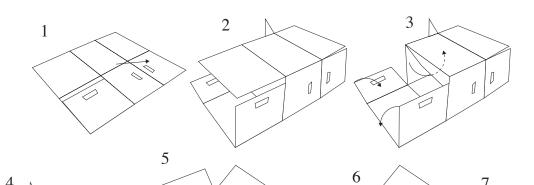
Tip!
Insert the file boxes
before adding the
next shelf, work from
the bottom up.



Alternative spacing: For a looser fit you can leave an extra hole, giving spacings

of: 3,9,9,9.






Document Box Assembly & Shelf Spacings

Follow the instructions included within the shelving pack, and apply the following shelf spacing for each specific product purchased. All spaces relate to clear holes. Firmly tap down all beams with a rubber mallet.

Document Storage Code: DS12



Archive Storage Codes: AR25 & AR30

